NEWGEN CREDIT STRATEGIES CLASS F JANUARY 2025 NEWSLETTER



FUND OVERVIEW

The objective of the NewGen Credit Strategies Fund is to maximize absolute returns for unitholders over the typical corporate credit cycle by providing a combination of income and capital gains while minimizing the volatility of returns. The Fund will invest primarily in a concentrated but appropriately diversified portfolio of North American corporate bonds issued by non-investment grade publicly traded corporations and may also invest in other types of credit securities such as term loans, convertible bonds, preferred equity, and common equity securities.

STRATEGY

The Manager will utilize a value-based fundamental credit research process to identify attractive risk adjusted return opportunities in individual investments within a diversified portfolio. The Manager has the belief that a subset of securities within the North American corporate credit universe can from time-to-time be priced inefficiently relatively to their true credit risk. The Manager will attempt to identify and exploit these inefficiencies through active management to generate total investment returns that do not track credit market indices or other high yield mutual funds in the same category. The Fund will invest primarily in North American corporate credit securities as well as other instruments. This can include, but is not limited to high yield bonds, investment grade corporate bonds, government bonds, term loans, structured products, preferred shares, common shares, exchange traded funds, derivative products and other income generating securities. Approximately 75% of the assets of the mutual fund may be invested in foreign securities.

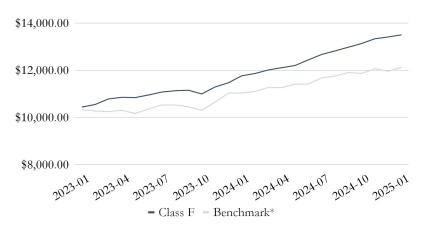
Monthly Commentary

The NewGen Credit Strategies Fund (Class F) returned 0.67% in January (0.67% YTD). Top contributors to performance included a Select Canadian Preferred Share, American Coastal Insurance Unsecured Bonds and Beacon Roofing Unsecured Bonds. Detractors included Cineplex Convertibles, Chem Trade Convertibles and our Risk Overlay.

MONTHLY PORTFOLIO RETURNS

		Jan	Feb	Mar	Apr	May	Jun	Jul	Aug	Sep	Oct	Nov	Dec	Year
2023	NG CS F	4.42%	1.07%	2.23%	0.62%	-0.09%	1.01%	1.14%	0.50%	0.19%	-1.41%	2.70%	1.56%	14.73%
	Benchmark*	3.36%	-0.59%	-0.23%	0.54%	-1.28%	1.83%	1.64%	0.01%	-0.72%	-1.47%	3.41%	3.59%	10.37%
2024	NG CS F	2.58%	0.83%	1.27%	0.79%	0.77%	1.95%	1.85%	1.19%	1.22%	1.22%	1.53%	0.58%	16.94%
	Benchmark*	0.00%	0.60%	1.52%	-0.04%	1.31%	0.04%	2.29%	0.68%	1.24%	-0.29%	1.65%	-0.85%	8.40%
2025	NG CS F	0.67%												0.67%
	Benchmark*	1.37%												1.37%

GROWTH OF \$10,000 INVESTED SINCE INCEPTION

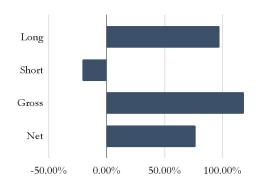


*Benchmark is 50% weighted US HY Total Return index and 50% weighted Event Driven HF index.

DATA SINCE INCEPTION	Fund	Benchmark*
Annualized Performance	15.52%	9.70%
Year-To-Date	0.67%	1.37%
One-Year	14.76%	9.87%
Standard Deviation	3.69%	4.82%
Downside Standard Deviation	0.95%	1.44%
Sharpe Ratio (RFR=4.75%)	2.92	1.03
Sortino Ratio (RFR=4.75%)	11.28	3.44
Correlation vs Bench	63.18%	100.00%
Beta Coefficient to Bench	0.48	1.00
Jensen's Alpha (RFR=4.75%)	8.38%	-
Positive Months	92.00%	68.00%
Avg. Monthly Gain	1.39%	1.47%
Avg. Monthly Loss	-0.75%	-0.68%
Avg. Upside Capture vs Bench	102.95%	100.00%
Avg. Downside Capture vs Bench	-83.33%	100.00%



Portfolio Exposure



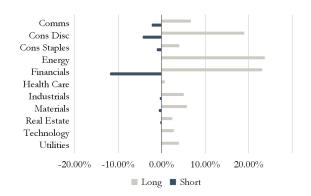
PORTFOLIO EXPOSURE BY COUNTRY



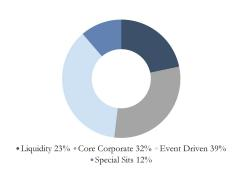
KEY INFORMATION

AUM	\$117.1 million
Fund Inception	January 2023
FundSERV Code	NEW701
Minimum Investment	\$500
Management Fee	1.00%
Performance Fee	15%
Risk Rating	Medium
Legal Advisor	McMillan LLP
Administrator	SGGG Fund Services
Auditor	Deloitte LLP
Prime Broker	TD Securities
Custodian	TD Securities

PORTFOLIO EXPOSURE BY SECTOR



EXPOSURES BY STRATEGY





(416) 941-9112
clientservice@newgenfunds.com
www.newgenfunds.com
NewGen Asset Management Limited
Commerce Court North, Suite 2900
25 King Street West, P.O. Box 405
Toronto, Ontario, M5L 1G3

FOOTNOTES & DISCLAIMERS

Standard deviation is a form of hypothetical performance data; Sharpe Ratio, Sortino Ratio and Jensen's Alpha are hypothetical measures of excess return and we assume a risk-free rate of 1.5% in their calculations

This monthly distribution is fixed but not guaranteed and may be adjusted from time to time at the discretion of the fund manager

The Fund's current annualized yield is calculated based on the most recent monthly distribution assuming reinvestment, divided by the most recent month-end NAV

Portfolio exposures are all calculated as of the most recent calendar quarter-end

This document has been prepared by NewGen Asset Management Limited ("NewGen", "we" or "us"). The information contained herein is not, and under no circumstances is to be construed as, an offer to sell or the solicitation of an offer to buy any securities nor does it constitute a public offering of securities in any jurisdiction in Canada. The information contained herein is provided for informational purposes only and is not intended to be, nor should it be considered as, a complete description of either the securities or the issuer of the securities described herein.

Commissions, trailing commissions, management fees and expenses all may be associated with mutual fund investments. Please read the prospectus before investing. Mutual funds are not guaranteed, their values change frequently and past performance may not be repeated.

There is no guarantee or representation that an investment in the NewGen Focused Alpha Fund will achieve its investment objective and the value of its investments may go down as well as up. Any investments made in the NewGen Focused Alpha Fund is speculative and involves a high degree of risk, including the risk of loss of an investor's entire investment, and is not intended as a complete investment portfolio. Certain investment techniques stitized by the NewGen Focused Alpha Fund, including investments in derivatives and short safe, and, is not intended as a complete investment portfolio classiss on the risk suscitated with the NewGen Focused Alpha Fund, including investments in derivatives and short safe investments in the NewGen Focused Alpha Fund or any portfolio advised by us will achieve returns, volatility or other results similar to the index. The composition of a benchmark index may not reflect the manner in which a portfolio advised by NewGen is constructed in relation to expected or achieved returns, investment boldings, portfolio guidelines, restrictions, sectors, correlations, concentrations, volatility or tracking error targets, all of which are subject to change over time. While some information used berein has been obstanted from unartous published and unpublished some too be reliable, we do not guarantees its accuracy or mompleteness and accept no lability for any direct or unartous guidelines, restrictions, sectors, correlations, concentrations, volatility or ravigeneer to acquise a form in the section of the noted that data provided may be approximate numbers. The statements contained berein that are not bistorical facts are forward-looking statements, which are based on current expectations and estimates about particular markets. These statements are not under the properties of future performance and involve certain risks, uncertainties, and assumptions which are difficult to predict. Therefore, actual outcomes and returns may differ materially from what is expressed in such forward-looking