FUND OVERVIEW

The objective of the NewGen Credit Strategies Fund is to maximize absolute returns for unitholders over the typical corporate credit cycle by providing a combination of income and capital gains while minimizing the volatility of returns. The Fund will invest primarily in a concentrated but appropriately diversified portfolio of North American corporate bonds issued by non-investment grade publicly traded corporations and may also invest in other types of credit securities such as term loans, convertible bonds, preferred equity, and common equity securities.

STRATEGY

The Manager will utilize a value-based fundamental credit research process to identify attractive risk adjusted return opportunities in individual investments within a diversified portfolio. The Manager has the belief that a subset of securities within the North American corporate credit universe can from time-to-time be priced inefficiently relatively to their true credit risk. The Manager will attempt to identify and exploit these inefficiencies through active management to generate total investment returns that do not track credit market indices or other high yield mutual funds in the same category. The Fund will invest primarily in North American corporate credit securities as well as other instruments. This can include, but is not limited to high yield bonds, investment grade corporate bonds, government bonds, term loans, structured products, preferred shares, common shares, exchange traded funds, derivative products and other income generating securities. Approximately 75% of the assets of the mutual fund may be invested in foreign securities.

MONTHLY COMMENTARY

The NewGen Credit Strategies Fund (Class C) was 1.28% in March (4.74% YTD). Top contributors to performance included Dye & Durham DNDNCN 3.75% 2026 Convertibles, Brookfield Office Properties Preferred Shares and BMO Preferred Share – BMO.PR.S. Detractors included Arko Corporation ARKO 5.125% 29 Unsecured Bonds, Advance Auto Parts AAP 3.90% 2030 Unsecured Bonds and Risk Overlay.

MONTHLY PORTFOLIO RETURNS

GROWTH OF \$10,000 INVESTED SINCE INCEPTION

		Jan	Feb	Mar	Apr	May	Jun	Jul	Aug	Sep	Oct	Nov	Dec	Year
2023	NG CS C	4.44%	1.07%	2.24%	0.65%	-0.07%	1.04%	1.17%	0.53%	0.21%	-1.38%	2.71%	1.58%	14.99%
	Benchmark*	3.36%	-0.59%	-0.23%	0.54%	-1.28%	1.83%	1.64%	0.01%	-0.72%	-1.47%	3.41%	3.59%	10.37%
2024	NG CS C	2.57%	0.83%	1.28%										4.74%
	Benchmark*	0.00%	0.60%	1.18%										1.79%

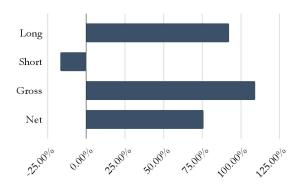
\$14,000.00 \$12,000.00 \$10,000.00 \$8,000.00 2023-01 2023-04 2023-07 2023-10 2024-01 - Class C - Benchmark*

DATA SINCE INCEPTION	Fund	Benchmark*		
Annualized Performance	16.04%	9.76%		
Year-To-Date	4.74%	1.79%		
One-Year	11.60%	9.60%		
Standard Deviation	4.56%	5.60%		
Downside Standard Deviation	1.19%	1.67%		
Sharpe Ratio (RFR=4.75%)	2.48	0.90		
Sortino Ratio (RFR=4.75%)	9.48	3.00		
Correlation vs Bench	68.59%	100.00%		
Beta Coefficient to Bench	0.56	1.00		
Jensen's Alpha (RFR=4.75%)	8.49%	-		
Positive Months	86.67%	66.67%		
Avg. Monthly Gain	1.56%	1.62%		
Avg. Monthly Loss	-0.73%	-0.86%		
Avg. Upside Capture vs Bench	103.77%	100.00%		
Avg. Downside Capture vs Bench	-48.14%	100.00%		

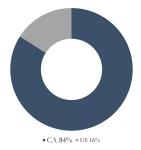
*Benchmark is 50% weighted US HY Total Return index and 50% weighted Event Driven HF index.



Portfolio Exposure



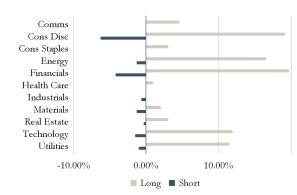
PORTFOLIO EXPOSURE BY COUNTRY



Key Information

AUM	\$52.2 million
Fund Inception	January 2023
FundSERV Code	NEW707
Minimum Investment	\$500
Management Fee	0.75%
Performance Fee	15%
Risk Rating	Medium
Legal Advisor	McMillan LLP
Administrator	SGGG Fund Services
Auditor	Deloitte LLP
Prime Broker	TD Securities
Custodian	TD Securities

PORTFOLIO EXPOSURE BY SECTOR



EXPOSURES BY STRATEGY



• Liquidity 24% • Core Corporate 36% • Event Driven 30% • Special Sits 19%



(416) 941-9112 clientservice@newgenfunds.com www.newgenfunds.com NewGen Asset Management Limited Commerce Court North, Suite 2900 25 King Street West, P.O. Box 405 Toronto, Ontario, M5L 1G3

FOOTNOTES & DISCLAIMERS

Standard deviation is a form of hypothetical performance data; Sharpe Ratio, Sortino Ratio and Jensen's Alpha are hypothetical measures of excess return and we assume a risk-free rate of 1.5% in their calculations

This monthly distribution is fixed but not guaranteed and may be adjusted from time to time at the discretion of the fund manager

The Fund's current annualized yield is calculated based on the most recent monthly distribution assuming reinvestment, divided by the most recent month-end NAV

Portfolio exposures are all calculated as of the most recent calendar quarter-end

This document has been prepared by NewGen Asset Management Limited ("NewGen", "we" or "us"). The information contained herein is not, and under no circumstances is to be construed as, an offer to sell or the solicitation of an offer to buy any securities constitute a public offering of securities in any jurisdiction in Canada. The information contained herein is provided for informational purposes only and is not intended to be, nor should it be considered as, a complete description of either the securities or the issuer of the securities descripted herein.

Commissions, trailing commissions, management fees and expenses all may be associated with mutual fund investments. Please read the prospectus before investing. Mutual funds are not guaranteed, their values change frequently and past performance may not be repeated.

There is no guarantee or representation that an investment in the NewGen Focused Alpha Fund vial achieve its investment objective and the value of its investments may go down as well as up. Any investments made in the NewGen Focused Alpha Fund is speculative and involves a bigh degree of risk, including the risk of loss of an investor's entire investment, and is not intended as a omplete investment portfolio. Certain investment techniques utilized by the NewGen Focused Alpha Fund, is peculative and short alex, can, is certain/invenstance, as uncertain/invenstance, the NewGen Alexander inputs to builts in the NewGen Alexander in NewGen Ale